




PROGRAMA NACIONAL DE INGLÉS CUADERNO DE ACTIVIDADES







Suggestions for a Risky Situation



Word Bank

- a) Tell an adult b) Keep your computer c) Limit the time d) personal information.
- 1.- Don't share _______.
- 2.- you spend on computers and mobile devices.
- 3.- ______if you receive a mean message.
- 4.- screen about 25 inches away from you face.





Illustrated Report



* Choose a risking situation, write and illustrate 3 suggestions to prevent it.



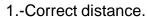
Risk Situation : Eye Strain



Risk Situation:

Suggestions:







2.- Right posture.



3.- Limit the time.


Suggestions:



1		
1 _		

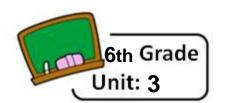






3.-



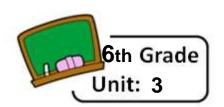


Internet Risks



- *Read the following questions and circle the correct answer.
- 1. What can you do, if anyone online asks for your address?
- a) Tell your parents or guardians.
- b) Give him or her your name and address.
- c) Send him or her a rude message.
- 2. What can you do, if you see anything online that makes you feel scared, uncomfortable or confused?
- a) Eat peanut butter sandwiches.
- b) Tell an adult you trust.
- c) Up and down on one feet.
- 3. If anyone online asks to meet you in person, you should...
- a) Tell him or her to eat bugs.
- b) Never meet in person with anyone you have first "meet" online.
- c) Give him or her your address.





Internet Safety



Main Ideas

- 1.- Do not open links in email from a stranger.
- 2.- Do not tell anyone your password.
- 3.- Think before you post.
- 4.- Do not give out your personal information, about your family or friends.



Supporting Ideas

- A) Any comment or image you post on line may be embarrassing or harmful. Only post what is kind.
- B) People can pretend to be you online.
- C) You may download computer virus that can harm your computer or steal your personal information.
- D) You may expose yourself to serious risk such as cybercrime or harassment.

