



PROGRAMA NACIONAL DE INGLÉS

CUADERNO DE ACTIVIDADES





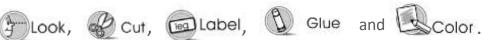
Materials to make a Slime













1.



2.



3.



4.



5.





hair conditioner

spatula

food dye





Steps to Follow



1

- 1. Let's make the bee's head.
- 2. Let's make the bee's body.
- 3. Let's make the bee's wings.
- 4. Let's make the bee's antenas.
- 5. Let's make the bee's face.
- 6. Let's make the bee's stripes.
- 7. Let's make the bee's feet.
- 8. Let's color the bee.

2

- 1. A notebook.
- 2. A pencil.
- 3. A black color.
- 4. A yellow color.
- 5. Scissors.
- 6. Glue.

Word Bank

Materials

Instructions

These are:	These are:	






Ordinal Numbers


















1st

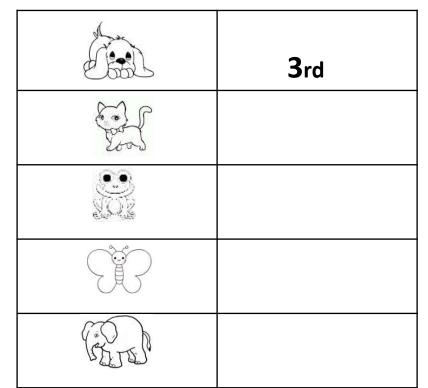
2nd

3rd

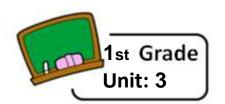
4th

5th

EXAMPLE:

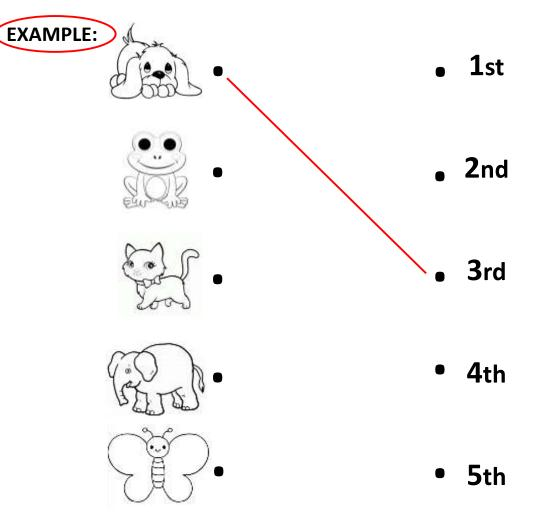






Connect





Word Bank



