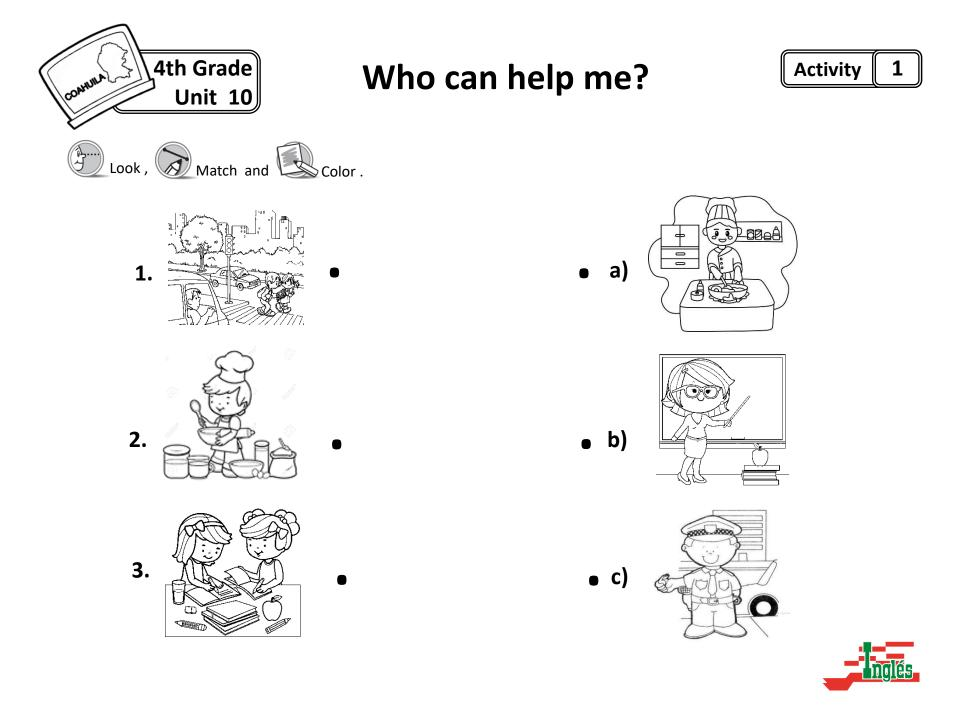





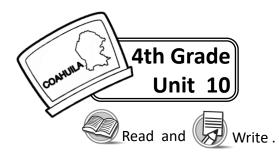
PROGRAMA NACIONAL DE INGLÉS Cuaderno de Actividades











Let's Classify



Word Bank		
Can you help me?	Would you like some help?	
Do you need any help?	Would you help me?	



Offer Help



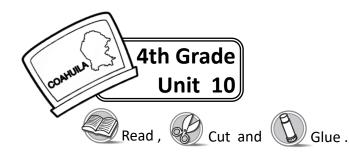


*Color the expressions to offer help: *green*, the expressions to ask for help: *red* and the answers: *pink*.

1. Do you need any help?	2. Sure, no problem.	3. Can I help you?
4. Would you help me?	5. Can you do me a favor?	6. Yes, please!
7. Thank you!	8. What can I do for you?	9. Would you mind helping me out?



4

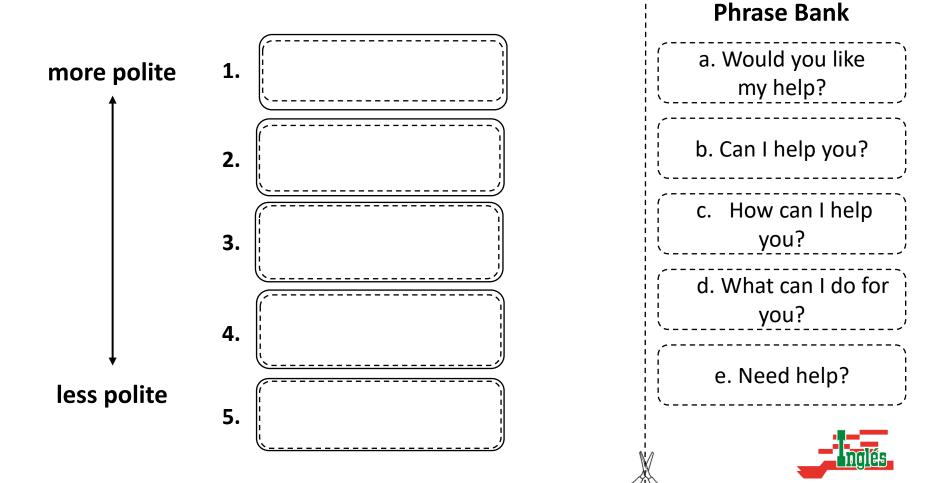


Offering Help

Activity

5

*Read the sentences and organize them from more polite to less polite.

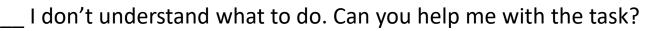




Conversation 1

Sure, I can.

What's wrong, Nick?



Conversation 2

What are you doing?

____ Of course, I'll help you.



___ I'm moving these boxes to Javier's room. Can you give me a hand?



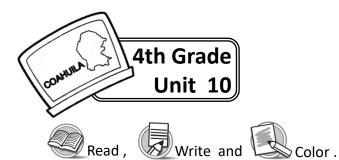
6



7

*Read and order the following questions. Underline if they are used to ask for help or to offer help.


1. you?/Could/I/help	ask for help, offer help
2. me?/Would/help/you	ask for help/
3. Can/help/you?/I	ask for help/ offer help
4. you/Can /me?/help	ask for help/ offer help
5. Do/need/you/help?	ask for help/ offer help



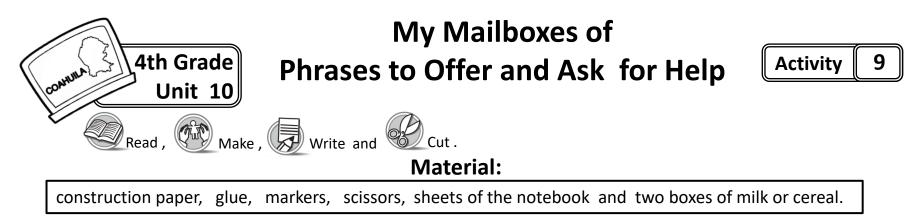
Let's Think...



*Look at the pictures and write two sentences.







Instructions:

1. Decorate the two boxes of milk or cereal.

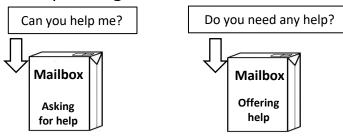


Mailbox Offering help

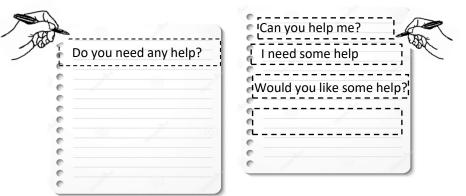
3. Cut the phrases in paper strips.



4. Put the paper strips into the corresponding box.



2. Write in your notebook phrases to ask for help and offer help, that you learned during this Unit.



5. Use the phrases with a friend or a family member.

