



PROGRAMA NACIONAL DE INGLÉS

CUADERNO DE ACTIVIDADES



The Legend of the Rabbit on the Moon



Doginaing





begiiiiiig.			
Middle:			
End:			
Characters:			

The tale of the Rabbit on the Moon is one of many Mexican folktales about the moon; it tells the tale of how Mayan God Quetzalcoatl decided to travel around the world in human form. After much exploration, Quetzalcoatl was tired and needed to rest.

He sat on a rock and contemplated the clear skies that were illuminated by the stars. What did he notice when he was contemplating the scenery? He noticed a small rabbit was eating grass next to him. Quetzalcoatl asked the rabbit what he was eating and the rabbit offered to share his food with him. The God didn't accept his offering and said that "Humans don't eat grass". The rabbit told him he looked: tired, sad, worried and hungry. The God thanked the rabbit for his gesture and told him that kindness like his would always be remembered.

Legend says "He picked up the rabbit and took him to the moon". It was so amazing!



Punctuation Marks



- 1.- The tale of The Rabbit on the Moon is one of many Mexican folktales about the moon;
- 2.- It tells the tale of how Mayan God Quetzalcoatl decided to travel around the world in human form.
- 3.- The rabbit told him he looked: tired, sad, worried and hungry.
- 4.- .- After much exploration, Quetzalcoatl was tired and needed to rest.
- 5.- What did he notice when he was contemplating the scenery?
- 6.- It was so amazing!

Answer Key: 1.-1, 2.-a, 3.- e, 4.-d, 5.-b, 6.-c.

a)

PERIOD

Marks the end of a sentence.

b)

QUESTION MARK

Indicates the end of a question.

c) ²

EXCLAMATION POINT

Is used to end a dramatic sentence or statement.

d) ...9...

COMMA

Indicates a natural pause in a sentence and separates items in a list.

• e)

COLON

Precedes an explanation of an example of what has gone before a list.

• f)



SEMI-COLON

Is used to separate two sentences that are related.



Robin Hood



Word Bank

archer feather forest criminal poor rob money rich







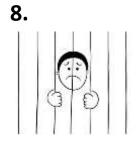


5.

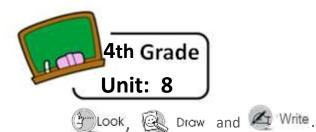














Illustrated Diary





*Chose a legend from the unit and draw in a white sheet of paper four events from it with a short description to create an Illustrated Diary. Look at the example below.











Material: White sheets of paper, markers and drawings of your favorite legend.

