



PROGRAMA NACIONAL DE INGLÉS Cuaderno de Actividades





Legends Around the World

Activity 1









1. The Weeping Woman.

• a. Legend from U.S.A.



- 2. The Origin of Corn.

• **b.** Legend from Chile.



- **3.** The Wooden Horse of Troy.

• c. Legend from Mexico.



- **4.** The Legend of Añañuca.

d. Legend from Greece.

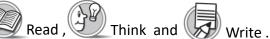


(San)	4th Grade
COMMUN	Unit 8

Parts of a Legend

Activity











* Read your favorite legend and write in their corresponding box.



Explain how do they solved the problem and how the story ends.



✓ Describe what happened in the legend. What is the problem?



✓ Describe the setting and introduce the Characters.



	Beginning		
-			
-			
-			
-			

	Middle		
_			
٠			

Ena		
		_



Identifying Legends


Activity






























Añañuca

The Origin of The Weeping The Wooden

Corn Woman Horse of Troy



Legends

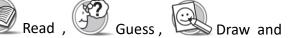
Activity





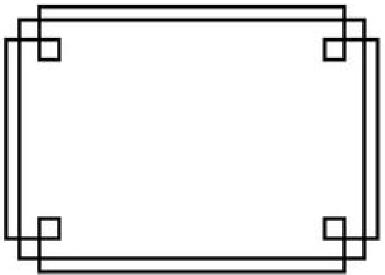









1. The Greek Warriors had been trying to reach the wall around Troy for about ten years. Odysseus, a Greek general, had an idea. His plan was to build a beautiful and gigantic wooden horse...





2. The Aztec people sent their priests to ask Quetzalcoatl for help. He answered that he would go and bring them back this precious food. All the other gods used force, but he decided to use something more powerful: intelligence.





Character or Legend

Activity

5







*Read the list on the left and underline the correct answer.

1. Horseman	Character	Legend
-------------	-----------	--------

2. The Wooden Horse of Troy	Character	Legend
------------------------------------	-----------	--------

3. A woman	Character	Legend

4. The Weeping Woman	Character	Legend
-----------------------------	-----------	--------

5. The Headless Horseman	Character L	.egend
---------------------------------	-------------	--------

6. Ant Character Legend

7. The Legend of Maize Character Legend

8. The Greek Warriors Character Legend









Punctuation Marks Review

Activity



Read and



1. PERIOD

Marks the end of a sentence.



2. QUESTION MARK

Indicates the end of a question.



3. EXCLAMATION POINT

Is used to end a dramatic sentence or statement.



4. COMMA

Indicates a natural pause in a sentence and separates items in a list.



5. COLON

Precedes an explanation of an example of what has gone before a list.



6. SEMI-COLON

Is used to separate two sentences that are related.



- a. The tale of The Rabbit on the Moon is one of many Mexican folktales about the moon;
- b. It tells the tale of how Mayan God Quetzalcoatl decided to travel around the world in human form.
- c. The rabbit told him he looked: tired, sad, worried and hungry.
- **d.** After much exploration, Quetzalcoatl was tired and needed to rest.
- e. What did he notice when he was contemplating the scenery?
- f. It was so amazing!





The Legend of the Rabbit on the Moon

Activity




*Remember to use the punctuation marks on Activity 7.

The tale of the Rabbit on the Moon is one of many Mexican folktales about the moon; it tells the tale of how Mayan God Quetzalcoatl decided to travel around the world in human form. After much exploration, Quetzalcoatl was tired and needed to rest.

He sat on a rock and contemplated the clear skies that were illuminated by the stars. What did he notice when he was contemplating the scenery?

He noticed a small rabbit was eating grass next to him. Quetzalcoatl asked the rabbit what he was eating and the rabbit offered to share his food with him. The God didn't accept his offering and said that "Humans don't eat grass". The rabbit told him he looked: tired, sad, worried and hungry. The God thanked the rabbit for his gesture and told him that kindness like his would always be remembered.

Legend says "He picked up the rabbit and took him to the moon". It was so amazing!





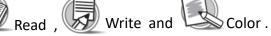


Robin Hood Vocabulary

Activity









Word Bank

archer poor rich rob criminal feather forest money

1.



2.



3.



4.




5.





7.



8.







Illustrated Diary

Activity









*Chose a legend from the unit and draw in a white sheet of paper four events from it, write a short description

to create an Illustrated Diary. Look at the example below.

Material: White sheet of paper, markers and drawings of your favorite legend.

Example:



Robin Hood is an extremely smart and skillful archer.



He gave money to the poor.



Most people thought Sherwood Forest was a dangerous place.



He became famous for stealing from the rich and giving to the poor.

